

Falling Through the Cracks:

LGBTQ+ Disparities in Homelessness

Andrew Spiers, MSS, LSW






Agenda

- Introduction
- Identifying the disparities
- Root causes
- What to do about it
- Q & A





Learning Objectives

By the end of this session you will be able to...

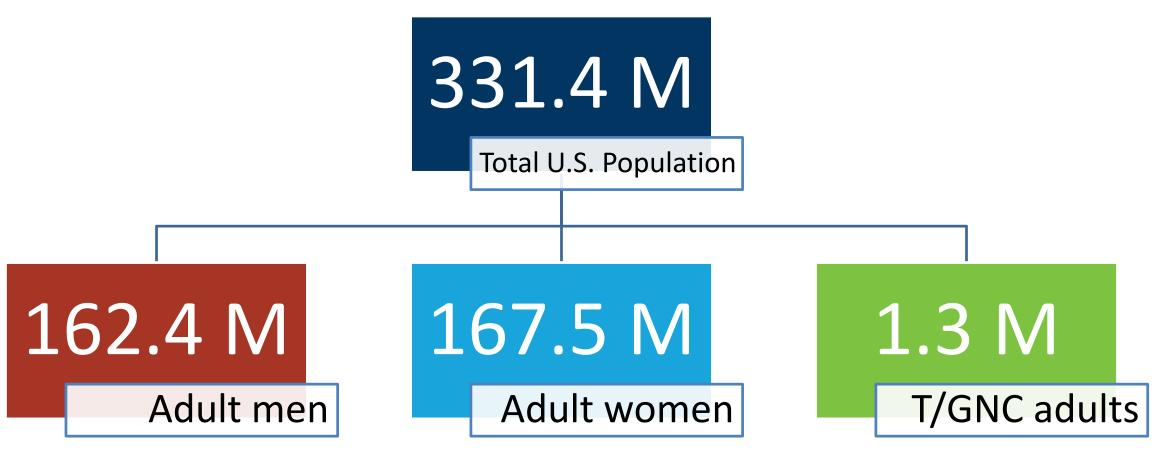
- Identify disparities in homelessness for members of the LGBTQ+ community
- Explore root causes contributing to these disparities
- Name three strategies you can use to improve health & wellness outcomes for LGBTQ+ individuals experiencing housing instability in your community



Identifying the Disparities



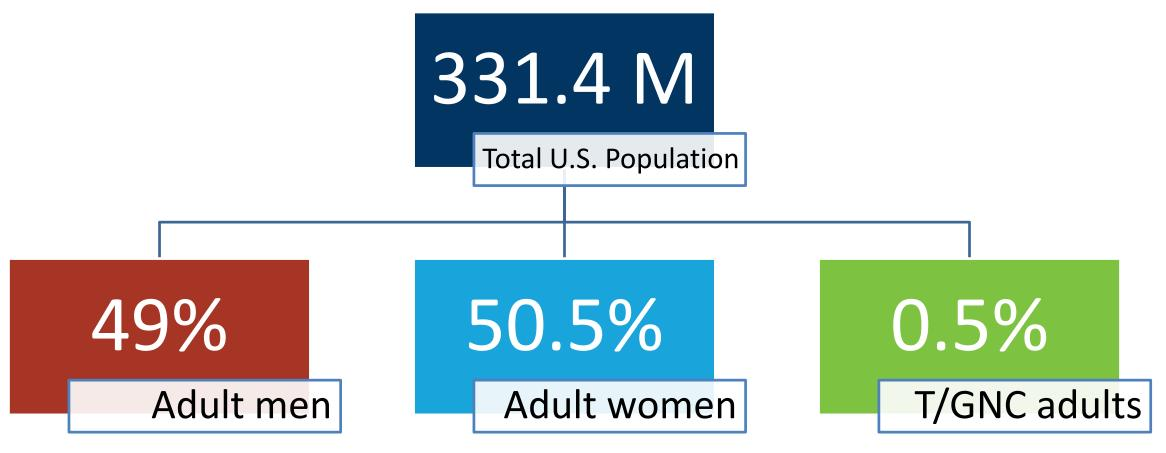
U.S. Population (April 2020)





(Census Bureau, 2020) (Duffin, 2022) (Herman, et al., 2022)

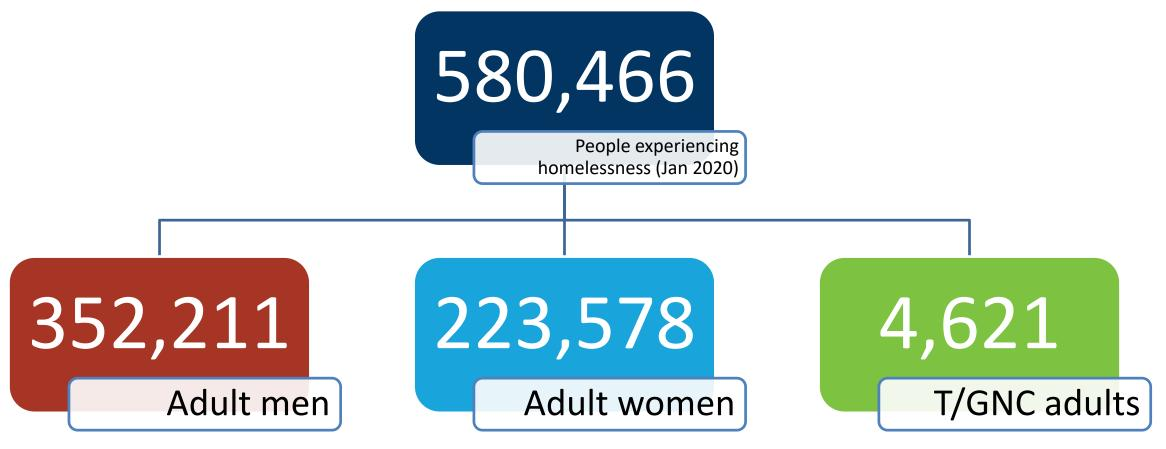
U.S. Population (April 2020)





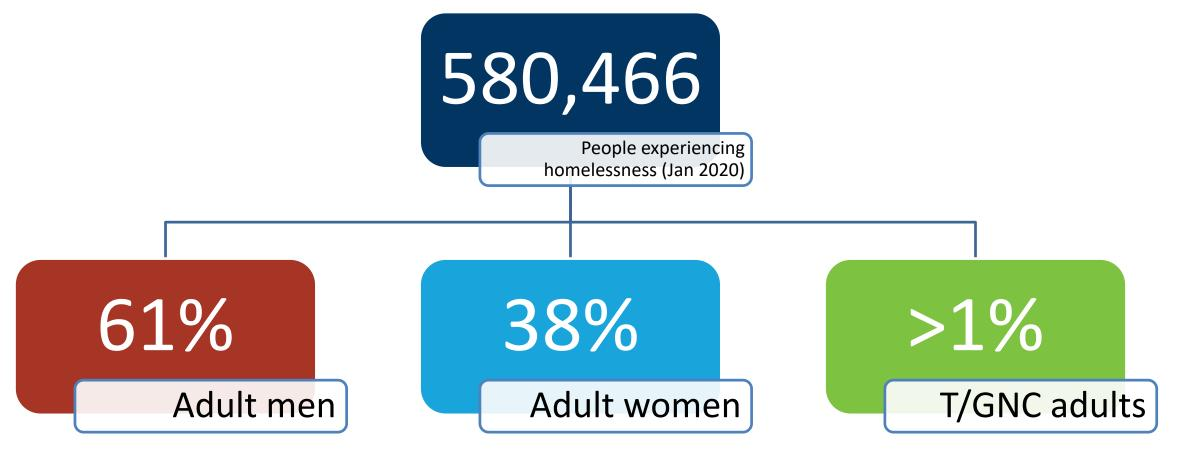
(Census Bureau, 2020) (Duffin, 2022) (Herman, et al., 2022)

U.S. Homelessness (Jan 2020)





U.S. Homelessness (Jan 2020)





Men

49% of population

61% of homeless

+ 24%

Women

50.5% of population

38% of homeless

- 25%

T/GNC

0.39% of population

0.79% of homeless

+ 103%

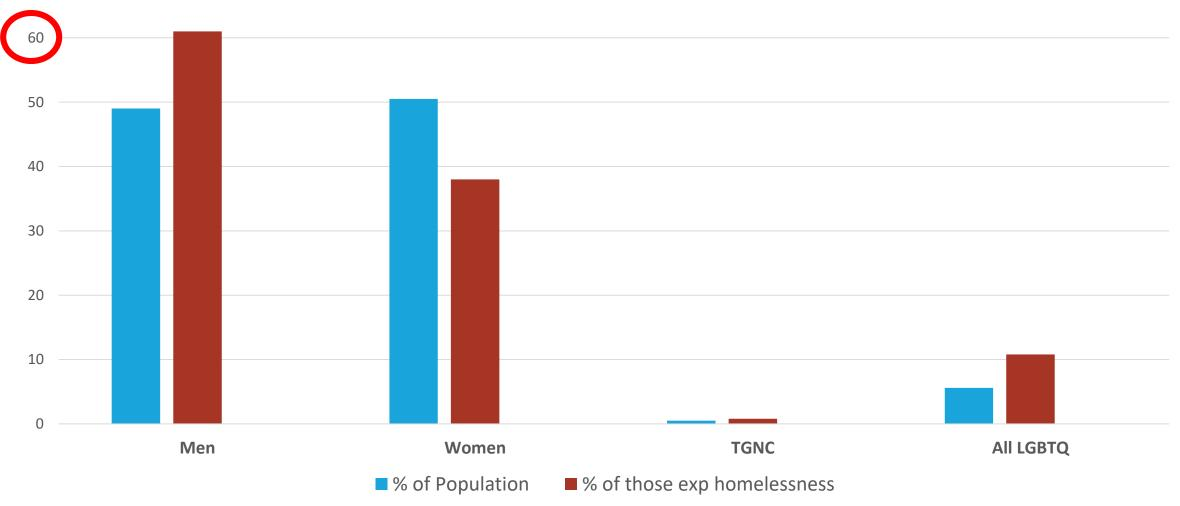
LGBT

5.6% of population

10.8% of homeless

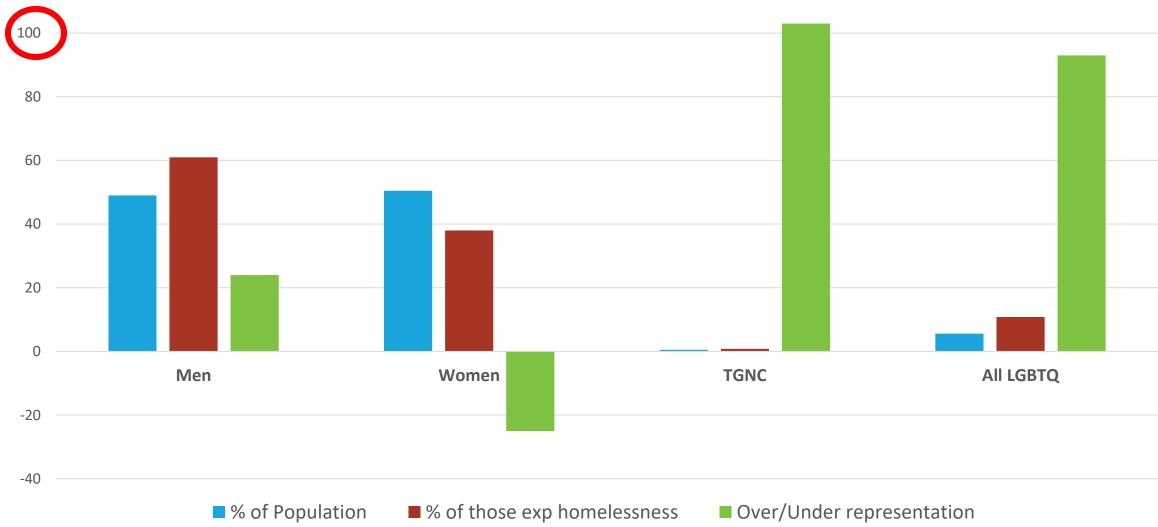
+ 93%













LGBTQ+ Homeless

- No nationally representative data sets on homelessness include SOGI measures
- 30% of transgender adults report experiencing homelessness
- 17% of sexual minority adults report experiencing homelessness in their lifetime
 - Compared to 6% of the general population
- These percentages increase exponentially when we look at the experiences of racial minority LGBTQ+ individuals



Trends

- Rates of homelessness among transgender people increased by 88% between 2016-2020
- Rates of unsheltered homelessness for this same population rose by 113%
- During this same period, rates of other subpopulations experiencing homelessness increased by only 8-35%
- LGBTQ young people are 120% more likely to experience homelessness than non-LGBTQ youth

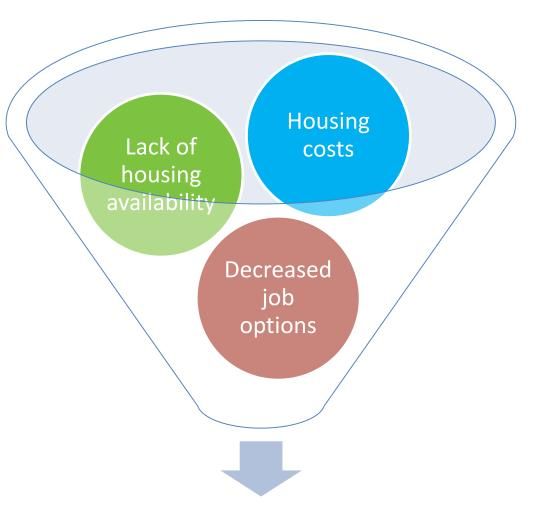


Root Causes



What causes homelessness?

- Lack of affordable housing
- Jobs that don't pay a living wage
- Removal of institutional supports
- History of racist and exclusionary housing policies

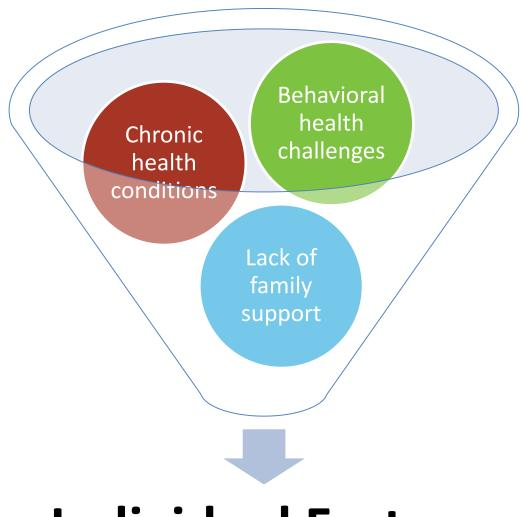






What causes homelessness?

- Severe mental illness
- Substance use disorders
- Trauma
- Cognitive impairment
- Chronic health conditions
- Returning from the military

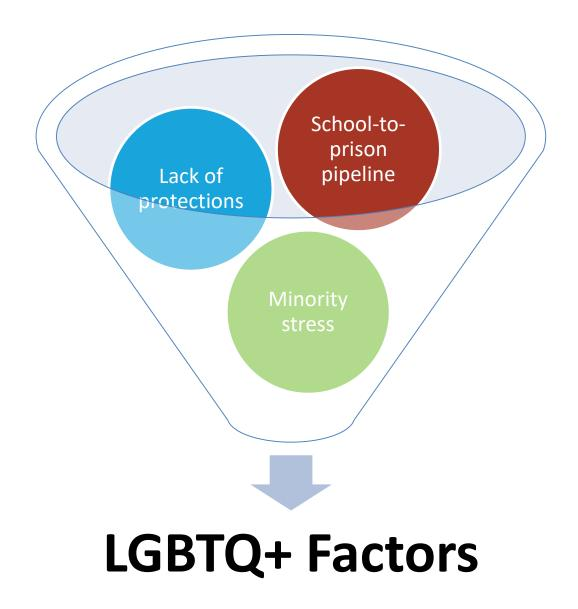






What causes homelessness?

- Family rejection
- Unemployment
- Poverty
- Violence/victimization
- Incarceration





Education

LGBTQ students disproportionately experience violence, harassment, and discrimination, less likely to graduate high school and pursue higher education

Family Rejection

LGBTQ youth and young adults are more likely to experience family rejection, often leading to a lack of stable housing

Job Discrimination

Discrimination, lack of access to education, and other systemic barriers (ID, name change, etc.) result in higher rates of unemployment, harassment, and job termination

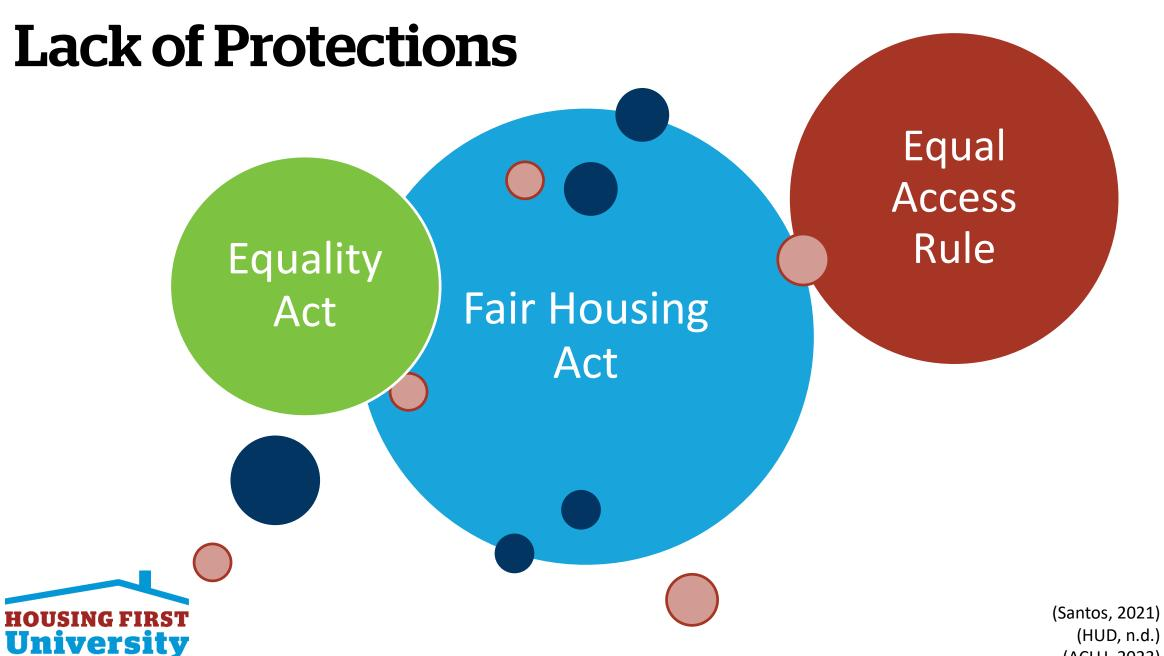
Survival Economies

Without access to employment, LGBTQ folks are more likely to rely on underground economies such as sex work or narcotics trade for income

Incarceration

Increased scrutiny and policing ensure that harassment, arrest, and imprisonment are normative experiences for LGBTQ folks





A program of Pathways to Housing PA

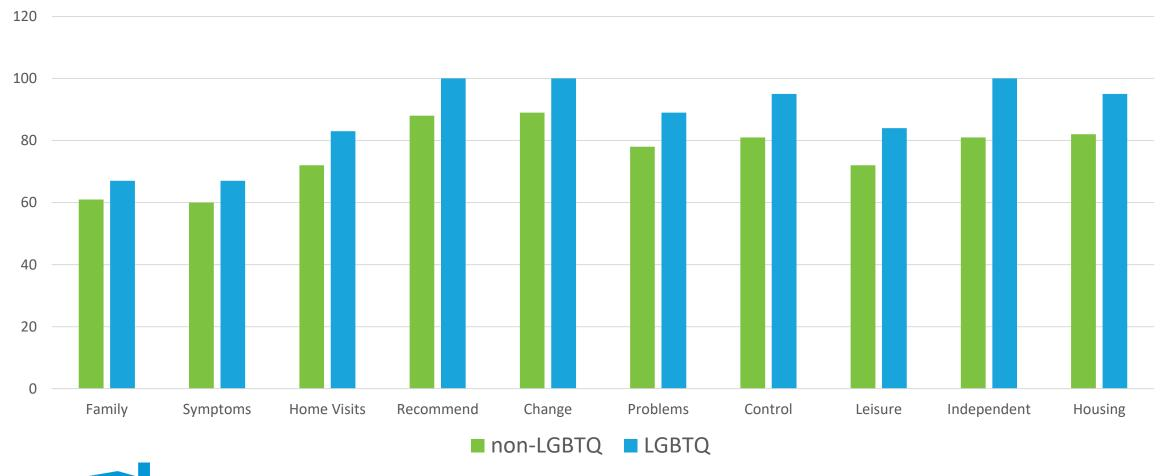
(ACLU, 2023)

"But I treat everybody the same!"





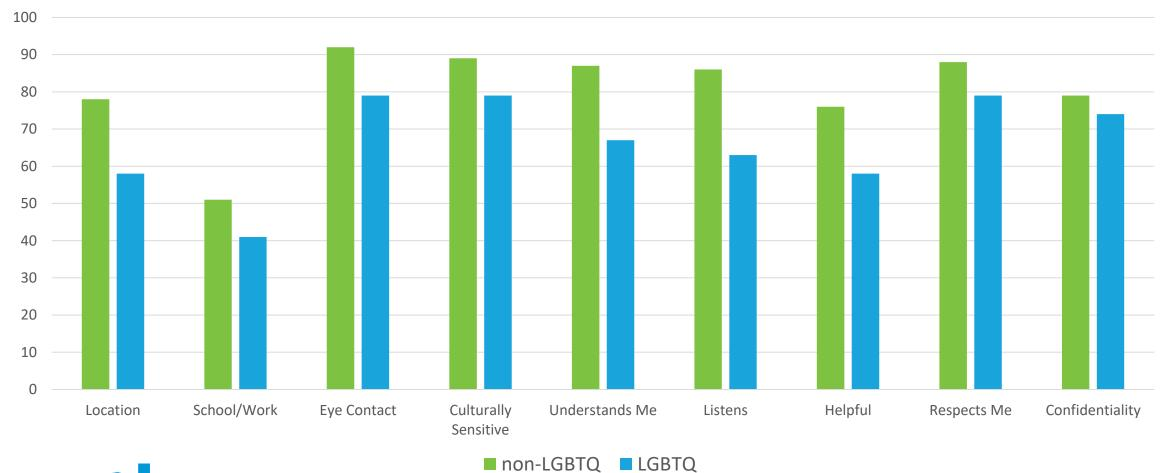
Participant Satisfaction Survey: Highs





What we did well

Participant Satisfaction Survey: Lows





Needs improvement

Response

- Hosted a focus group/listening session to learn more
 - Asked teams to reach out to individual participants to invite them
 - More staff than participants showed up
- Tried again
 - Had to step up our snack game
 - Provided gift card incentive
 - Asked service coordinators to transport participants
- Implemented more intensive LGBTQ training for staff



What You Can Do About It



In Homeless Services

- Be flexible with program rules around eligibility
 - Allow case managers, providers, or clients to verify homelessness timelines/self-report
 - Couches and motels don't count!
 - Adapt your approach to fit the needs of the population (not the other way around)
- Conduct outreach in areas frequented by LGBTQ+ individuals
 - LGBTQ+ bars, nightclubs, bookstores, and community centers
 - Areas and establishments where LGBTQ+ individuals engage in sex work
- Partner with agencies that can refer those who may qualify for services
 - LGBTQ+ individuals more likely to access services with a "warm hand-off"
 - LGBTQ+ individuals seek out services that are affirming via word of mouth



Please collect, track, and analyze SOGI data for your programs!

Share this with funders & decision-makers.

Physical Environments

- Conduct an environmental assessment
- Remove unnecessary sex-segregated spaces
- Provide a gender-neutral bathroom
- Update forms, curriculums, and materials to be inclusive
- Consider materials/signage displayed
- Create opportunities for choice
- Maximize privacy





Clinical Practices

- Respect self-identification and fluidity
- Acknowledge past traumatic experiences with providers
- Remember that physical manifestations of trauma are compounded by complicated relationships to bodies
- Acknowledge tension with recovery and LGBTQ+ social norms
- Include chosen family whenever possible
- Listen, trust, and empower





Allyship

- Facilitate discussions with <u>all</u> clients about identity and respect
- Recognize the impact of intersectionality
- Interrupt microaggressions/homophobia/transphobia
- Own your mistakes
- Ensure staff training at <u>all</u> levels
- Maintain confidentiality
- Encourage self-education





Advocacy

As of 5/12/22, the ACLU is tracking 474 anti-LGBTQ bills in the U.S.

ACLU: Mapping Attacks on LGBTQ Rights in U.S. State Legislatures

- Maintain awareness of legislation impacting LGBTQ+ people
- Build a competent and affirming referral network
- Enact agency non-discrimination policies (for staff & clients)
- Evaluate hiring practices to ensure staff reflect population served
- Educate partners, funders, and other stakeholders
- Seek out flexible funding streams to best meet the needs of the population







References

- Artiga, S., Hill, L., & Damico, A. (2022, December 20). Health coverage by Race and ethnicity, 2010-2021. KFF. https://www.kff.org/racial-equity-and-health-policy/issue-brief/health-coverage-by-race-and-ethnicity/
- Cunningham, G.B., Watanabe, N.M., & Buzuvis E. (2022). Anti-transgender rights legislation and internet searches pertaining to depression and suicide. PLoS One, 17(12). doi: 10.1371/journal.pone.0279420
- Dowshen, N., & Garofalo, R. (2015, November 5). Supporting lgbtq youth: Providing affirmative and inclusive care across the spectrum of gender and sexual identity [Webinar]. National LGBT Health Education Center, Fenway Institute. https://www.lgbthealtheducation.org/courses/supporting-lgbtq-youth-providing-affirmative-and-inclusive-care-across-the-spectrum-of-gender-and-sexual-identity/
- Du Bois S.N., Yoder W., Guy A.A., Manser K., & Ramos S. Examining Associations Between State-Level Transgender Policies and Transgender Health. (2018). Transgender Health, 3(1), 220-224. doi: 10.1089/trgh.2018.0031
- Duffin, E. (2022, September 30). Gender distribution of the resident population of the United States from 1980 to 2021. Statista. https://www.statista.com/statistics/241495/us-population-by-sex/
- Ecker, J., Aubry, T., & Sylvestre, J. (2021). Experiences of LGBTQ adults who have accessed emergency shelters in a large urban city in Canada. Social Work in Public Health, 1-18.
- Economic well-being of U.S. households in 2020 May 2021 dealing with unexpected expenses. Board of Governors of the Federal Reserve System. (n.d.). https://www.federalreserve.gov/publications/2021-economic-well-being-of-us-households-in-2020-dealing-with-unexpected-expenses.htm
- Edwards, A. (2016, September 13). 2015 drop in poverty is largest on record since 1999. The United States Census Bureau. https://www.census.gov/newsroom/blogs/random-samplings/2016/09/2015-drop-in-poverty-is-largest-on-record-since-1999.html#:~:text=Poverty%20rates%20also%20declined%20for,blacks%20fell%20to%2024.1%20percent.
- Griffith, D. (2019, January 22). Lgbtq youth are at greater risk of homelessness and incarceration. Prison Policy Initiative. Retrieved from https://www.prisonpolicy.org/blog/2019/01/22/lgbtq_youth/
- Herman, J. L., Flores, A. R., & O'Neill, K. K. (2022, June 1). How many adults and youth identify as transgender in the United States? Williams Institute. https://williamsinstitute.law.ucla.edu/publications/trans-adults-united-states/
- Herron, A. (2023, April 11). Anti-trans bills take Toll on Mental Health. Axios. https://www.axios.com/2023/04/11/anti-trans-bills-toll-mental-health



References

- Housing discrimination under the Fair Housing Act. HUD.gov / U.S. Department of Housing and Urban Development (HUD). (n.d.). https://www.hud.gov/program_offices/fair_housing_equal_opp/fair_housing_act_overview
- Hunt, J. (2012). Why the gay and transgender population experiences higher rates of substance use. (pp. 1-9, Issue brief). Center for American Progress. Retrieved from https://cdn.americanprogress.org/wp-content/uploads/issues/2012/03/pdf/lgbt_substance_abuse.pdf
- Ivey-Stephenson A.Z., Crosby A.E., Hoenig J.M., Gyawali S., Park-Lee E., & Hedden S.L. (2022). Suicidal Thoughts and Behaviors Among Adults Aged ≥18 Years United States, 2015–2019. Morbidity and Mortality Weekly Report. Surveillance Summaries, 71(1):1–19. doi: http://dx.doi.org/10.15585/mmwr.ss7101a1external icon
- James, S. E., Herman, J. L., Rankin, S., Keisling, M., Mottet, L., & Anafi, M. (2016). The Report of the 2015 U.S. Transgender Survey. Washington, DC: National Center for Transgender Equality.
- Jones, A. (2021, March 2). Visualizing the unequal treatment of LGBTQ people in the criminal justice system. Prison Policy Initiative. https://www.prisonpolicy.org/blog/2021/03/02/lgbtq/
- Jones, J. M. (2022, February 17). LGBT identification in U.S. ticks up to 7.1%. Gallup. https://news.gallup.com/poll/389792/lgbt-identification-ticks-up.aspx
- Mapping attacks on LGBTQ rights in U.S. state legislatures. American Civil Liberties Union. (2023, May 12). https://www.aclu.org/legislative-attacks-on-lgbtq-rights
- Meyer, I.H. (2003, September). Prejudice, social stress, and mental health in lesbian, gay, and bisexual populations: Conceptual issues and research evidence. Psychological Bulletin Journal, 129(5), 674-697. https://doi.org/10.1037/0033-2909.129.5.674
- Migdon, B. (2022, January 10). Anti-trans legislation negatively impacted mental health of LGBTQ+ youth. The Hill. https://thehill.com/changing-america/respect/equality/589067-anti-trans-legislation-negatively-impacted-mental-health-of/
- Morton, M.H., Dworsky, A., & Samuels, G.M. (2017). Missed opportunities: Youth homelessness in America. National estimates. Chicago, IL: Chapin Hall at the University of Chicago.
- National Alliance to End Homelessness. (2020). State of homelessness: 2020 edition. https://endhomelessness.org/homelessness-in-america/homelessness-statistics/state-of-homelessness-2021/



References

- Newport, F. (2018, May 22). In u.s., estimate of lgbt population rises to 4.5%. Gallup. https://news.gallup.com/poll/234863/estimate-lgbt-population-rises.aspx
- Rodriguez-Roldan, V.M. (2020). The intersection between disability and LGBTQ discrimination and marginalization. The American University Journal of Gender, Social Policy & the Law, 28(3), 429-439.
- Santos, T. (2021, March 15). What you need to know about the equality act. CAP. https://www.americanprogress.org/article/need-know-equality-act/
- Stabbe, O. (2020, June 12). Trans Lifeline's data during a pandemic. Trans Lifeline. https://translifeline.org/trans-lifelines-data-during-a-pandemic/
- Substance Abuse and Mental Health Services Administration. (2012). A provider's introduction to substance abuse treatment for lesbian, gay, bisexual, and transgender individuals. Retrieved from https://store.samhsa.gov/sites/default/files/d7/priv/sma12-4104.pdf
- The Trevor Project. (2022). Issues impacting LGBTQ youth: Polling analyses. Morning Consult. https://www.thetrevorproject.org/wp-content/uploads/2022/01/TrevorProject_Public1.pdf.
- Thurston, A. (2023, March 24). How will anti-trans laws impact transgender and gender-diverse youth mental health?. The Brink. https://www.bu.edu/articles/2023/how-will-anti-trans-laws-impact-transgender-and-gender-diverse-youth-mental-health/
- Tsemberis, S. J. (2010). Housing first manual: The Pathways model to end homelessness for people with mental illness and addiction. Center City, MN: Hazelden.
- U.S. Bureau of Labor Statistics. (2016, September 1). Composition of the labor force. Report 1062. https://www.bls.gov/opub/reports/race-and-ethnicity/2015/home.htm#:~:text=In%202015%2C%20the%20overall%20unemployment,for%20Asians%20(3.8%20percent).
- U.S. Census Bureau. Quick facts: April 1, 2020. United States Census Bureau. https://www.census.gov/quickfacts/fact/table/US/POP010220
- Wallner, A., & Walker, P. (2018, July 6). #Out4MentalHealth. California LGBTQ Health & Human Services Network. https://californialgbtqhealth.org/out4mentalhealth/
- Wilson, B. D. M., Choi, S. K., Harper, G. W., Lightfoot, M., Russell, S., & Meyer, I. H. (2020, May 1). Homelessness among LGBT adults in the US. Williams Institute. https://williamsinstitute.law.ucla.edu/publications/lgbt-homelessness-us/
- Wright, J. (2017, August 3). Bathroom bills fuel spike in calls from trans youth to suicide hotline. OutSmart Magazine. https://www.outsmartmagazine.com/2017/08/texas-bathroom-bills-reportedly-fuel-spike-in-calls-from-trans-youth-to-suicide-hotline/





Andrew Spiers, LSW

Director of Training & Technical Assistance ASpiers@pthpa.org 215-390-1500 ext. 1708

To learn more visit www.HousingFirstUniversity.org





